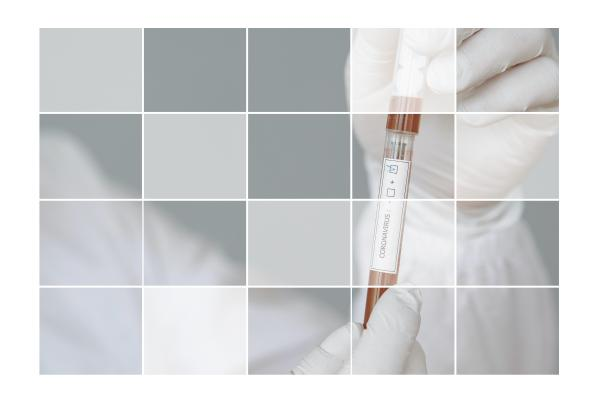
# COVID-19 Vaccines Overview



2021.04
Dragon Gate Investment Partners LLC
Stella Dai

# Types of Vaccines





#### mRNA Vaccine

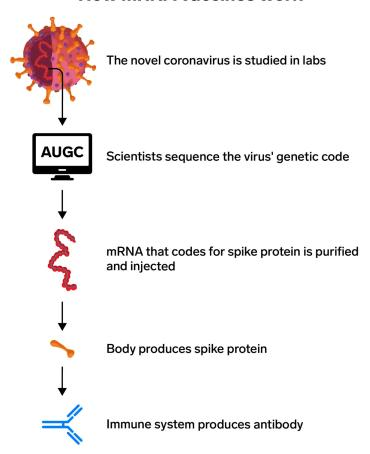
COVID-19 mRNA vaccines give instructions for our cells to make **a harmless piece** of what is called the "spike protein." The spike protein is found on the surface of the virus that causes COVID-19.

COVID-19 mRNA vaccines are given in the upper arm muscle. Once the instructions (mRNA) are inside the immune cells, the cells use them to make the protein piece. After the protein piece is made, the cell breaks down the instructions and gets rid of them.

Next, the cell displays the protein piece on its surface. Our immune systems recognize that the protein doesn't belong there and begin building an immune response and making antibodies, like what happens in natural infection against COVID-19.

At the end of the process, our bodies have learned how to protect against future infection. The benefit of mRNA vaccines, like all vaccines, is those vaccinated gain this protection without ever having to risk the serious consequences of getting sick with COVID-19.

#### How mRNA vaccines work



Source: National Institutes of Health presentation at Senate hearing on September 9, 2020.

INSIDER

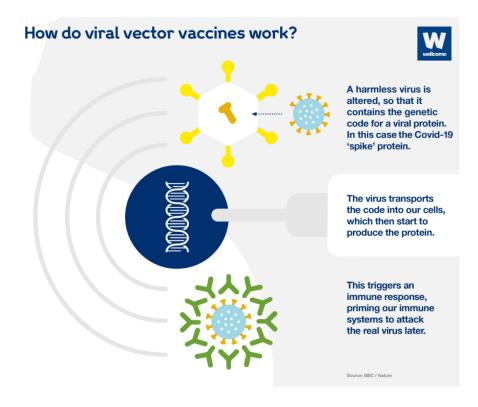
Sources: Centers for Disease Control and Prevention. "Understanding mRNA COVID-19 Vaccines", <a href="https://www.cdc.gov/coronavirus/2019-ncov/vaccines/different-vaccines/mRNA.html">https://www.businessinsider.com/mRNA.html</a>. Accessed Mar. 31, 2021; Insider. "Moderna's groundbreaking coronavirus vaccine was designed in just 2 days", <a href="https://www.businessinsider.com/moderna-designed-coronavirus-vaccine-in-2-days-2020-11">https://www.businessinsider.com/moderna-designed-coronavirus-vaccine-in-2-days-2020-11</a>. Accessed Apr. 2, 2021

#### **Viral Vector COVID-19 Vaccines**

Viral vector vaccines use a modified version of a different virus (the vector) to deliver important instructions to our cells. For COVID-19 viral vector vaccines, the vector (**not** the virus that causes COVID-19, but a different, harmless virus) will enter a cell in our body and then use the cell's machinery to produce **a harmless** piece of the virus that causes COVID-19. This piece is known as a spike protein and it is only found on the surface of the virus that causes COVID-19.

The cell displays the spike protein on its surface, and our immune system recognizes it doesn't belong there. This triggers our immune system to begin producing antibodies and activating other immune cells to fight off what it thinks is an infection.

At the end of the process, our bodies have learned how to protect us against future infection with the virus that causes COVID-19. The benefit is that we get this protection from a vaccine, without ever having to risk the serious consequences of getting sick with COVID-19. Any temporary discomfort experienced after getting the vaccine is a natural part of the process and an indication that the vaccine is working.



Sources: Centers for Disease Control and Prevention. "Understanding Viral Vector COVID-19 Vaccines", <a href="https://www.cdc.gov/coronavirus/2019-ncov/vaccines/different-vaccines/viralvector.html">https://www.cdc.gov/coronavirus/2019-ncov/vaccines/different-vaccines/viralvector.html</a>. Accessed Mar. 31, 2021; World Economic Forum. "Chart of the day: How do the different COVID-19 vaccines work?", <a href="https://www.weforum.org/agenda/2021/01/how-do-covid-19-vaccines-work-pfizer-oxford/">https://www.weforum.org/agenda/2021/01/how-do-covid-19-vaccines-work-pfizer-oxford/</a>. Accessed Apr. 5, 2021

#### **Inactivated Vaccines**

Inactivated vaccines contain whole bacteria or viruses which have been killed or have been altered, so that they cannot replicate. Because inactivated vaccines do not contain any live bacteria or viruses, they cannot cause the diseases against which they protect, even in people with severely weakened immune systems. However, inactivated vaccines do not always create such a strong or long-lasting immune response as live attenuated vaccines.





#### Pfizer Inc. (NYSE: PFE)



Pfizer Inc. is a research-based, global biopharmaceutical company. We apply science and our global resources to bring therapies to people that extend and significantly improve their lives through the discovery, development, manufacture, marketing, sales and distribution of biopharmaceutical products worldwide. We work across developed and emerging markets to advance wellness, prevention, treatments and cures that challenge the most feared diseases of our time. We collaborate with healthcare providers, governments and local communities to support and expand access to reliable, affordable healthcare around the world. The Company was incorporated under the laws of the State of Delaware on June 2, 1942.

#### Pfizer Inc. (NYSE: PFE)



**36.28** -0.02 (-0.06%) **36.24** -0.03 (-0.10%)

At close: 4:02PM EDT After hours: 4:34PM EDT

Summary	Company Outlook	Chart Cor	nversations	Statistics	Historic	al Data	Profile	Financials	Analysi	o Option
Previous Close	36.30	Market Cap	202.376	<b>B</b> 1D	5D 1M	6M YT	D <b>1Y</b>	5Y Max	ي العا	Tull screer
Open	36.44	Beta (5Y Monthly)	0.6	55						46.00
Bid	36.25 x 4000	PE Ratio (TTM)	21.2	25						40.00
Ask	36.29 x 1800	EPS (TTM)	1.7	1						36.28 34.00
Day's Range	36.10 - 36.57	Earnings Date	May 04, 202	21			·		Y	34.00
52 Week Range	29.99 - 43.08	Forward Dividend & Yield	1.56 (4.30%	%)				L		28.00
Volume	21,284,007	Ex-Dividend Date	Jan 28, 202	2 <b>1</b> Apr 6	<b>1111                                  </b>	11111111	Oct 1	12, 20	lullu	
Avg. Volume	33,051,891	1y Target Est	40.5				Tra	ade prices are n	ot sourced fr	om all market:
Fair Value 🕜 🔒		Related Research	<b>⊘</b> 🔒	Char	t Events ③	<u> </u>				
XX.XX	Overvalued	Analyst Report:	Pfizer Inc.		<b>ish</b> pattern d			Performance (	Dutlook	
-22% Est. Return		🕒 Technical Assess	sment: Bullish in	600	Fast Stoch	astic		Short U	Mid Term	Long Term
View details		View more		View	all chart pa	tterns		2W - 6W	6W - 9M	9M+

#### BioNTech SE (NasdaqGS: BNTX)



BioNTech was founded in 2008 on the understanding that every cancer patient's tumor is unique and that in order to effectively address this challenge, we must create individualized treatments for each patient. To realize this vision, we combine decades of groundbreaking research in immunology, cutting-edge therapeutic platforms and a suite of patient profiling and bioinformatic tools to develop immunotherapies for cancer and other diseases. We leverage powerful new therapeutic mechanisms and exploit a diverse array of biological targets to harness the power of each patient's immune system to address the unique molecular signature of each patient's underlying disease. The breadth of our immunotherapy technologies and expertise enables us to develop potential therapies to address a range of rare and infectious diseases, and we rapidly mobilized these to address the COVID-19 pandemic with our COVID-19 vaccine, referred to as COMIRNATY® in the European Union and other locations where we have received marketing approval.



#### BioNTech SE (NasdaqGS: BNTX)



Summary	Company Outlook (	• Chart Conv	versations Stati	stics	Histor	ical Dat	a Pro	ofile	Financia	ls A	Analysis	Options
Previous Close	113.87	Market Cap	27.864B	1D	5D 1	M 6M	YTD	<b>1</b> Y	5Y Max	<b></b>	ĸ²	Full scree
Open	114.01	Beta (5Y Monthly)	N/A						•			150.00
Bid	115.32 x 800	PE Ratio (TTM)	N/A						A			115.37
Ask	115.30 x 1300	EPS (TTM)	N/A						V			63.33
Day's Range	110.00 - 115.87	Earnings Date	May 10, 2021	<b>,</b>								03.33
52 Week Range	37.00 - 131.00	Forward Dividend & Yield	N/A (N/A)			1						20.00
/olume	1,374,586	Ex-Dividend Date	N/A	Apr 6	. 20	.1.1111		Oct	12, 20	ıı.lı.		
Avg. Volume	1,913,195	1y Target Est	124.37					Ti	ade prices a	re not s	ourced fro	om all market
Fair Value ② 🖸		Related Research	? ₫	Char	t Events	<b>?</b>						
xx.xx	Overvalued	🕒 Analyst Report: E	BioNTech SE	Bullis	<b>h</b> pattern	detected	1		Performan	ce Outl	ook	
-57% Est. Return		Analyst Report: E	BioNTech SE		Price C	rosses Mo	oving Ave	rage	Short Term	Mi Te	id 🕡	Long Term
View details		View more		⋒ Vie	w all ch	art patte	erns		2W - 6W		V - 9M	9M+

#### Moderna, Inc. (NasdaqGS: MRNA)



Moderna is advancing messenger RNA (mRNA) science to create a new class of transformative medicines for patients. mRNA medicines are designed to direct the body's cells to produce intracellular, membrane or secreted proteins that can have a therapeutic or preventive benefit and have the potential to address a broad spectrum of diseases. Moderna's platform builds on continuous advances in basic and applied mRNA science, delivery technology and manufacturing, providing the Company the capability to pursue in parallel a robust pipeline of new development candidates. Moderna is developing therapeutics and vaccines for infectious diseases, immuno-oncology, rare diseases, cardiovascular diseases, and autoimmune and inflammatory diseases, independently and with strategic collaborators.



#### Moderna, Inc. (NasdaqGS: MRNA)



Summary	Company Outlook	Chart Con	versations Stat	istics Hi	storica	Data	Pr	ofile	FIN	ancials	Analy	ysis Option:
Previous Close	132.55	Market Cap	52.032B	1D 5D	1M	6M	YTD	<b>1</b> Y	5Y	Max	<b>44</b>	⊮ <sup>7</sup> Full scree
Open	132.60	Beta (5Y Monthly)	1.38									220.00
Bid	129.82 x 900	PE Ratio (TTM)	N/A									146.67 129.91
Ask	129.84 x 1100	EPS (TTM)	-1.96									73.33
ay's Range	127.04 - 133.19	Earnings Date	May 05, 2021 - May 10, 2021									73.33
52 Week Range	30.98 - 189.26	Forward Dividend & Yield	N/A (N/A)			I.			ı			0.00
olume/	5,053,621	Ex-Dividend Date	N/A	Apr 6, 20				Oct	12, 20		<b>I</b>	lat .
lvg. Volume	11,989,381	1y Target Est	174.25					1	rade p	rices are ı	not source	ed from all market
air Value 🕐 <equation-block></equation-block>		Related Research	② ૄ	Chart Ev	ents 🕐	0						
(X.XX	Overvalued	🖟 Technical Assess	ment: Bullish in	<b>Bullish</b> pa	ttern de	tected			Perf	ormance	Outlook	
		🕒 Analyst Report:	Moderna Inc	joon Fa	st Stocha	astic			Tei		Mid Term	U Long Term
View details		View more		View a	ll chart	patter	ns		2W	/ - 6W	6W - 9N	1 9M+

### Johnson & Johnson (NYSE: JNJ)

# Johnson Johnson

Johnson & Johnson and its subsidiaries (the Company) have approximately 134,500 employees worldwide engaged in the research and development, manufacture and sale of a broad range of products in the health care field. Johnson & Johnson is a holding company, with operating companies conducting business in virtually all countries of the world. The Company's primary focus is products related to human health and well-being. Johnson & Johnson was incorporated in the State of New Jersey in 1887.

The Company is organized into three business segments: Consumer Health, Pharmaceutical and Medical Devices.

#### Johnson & Johnson (NYSE: JNJ)

Johnson Johnson

**163.43** +0.60 (+0.37%) **163.32** -0.10 (-0.06%) At close: 4:00PM EDT

Summary	Company Outlook	Chart Conv	versations Stati	stics	Histor	rical Data	a Pro	ofile	Fina	ncials	Analysis	Optio
Previous Close	162.83	Market Cap	430.264B	1D	5D 1	M 6M	YTD	1Y	5Y 1	Max	<b>144</b> 12	7 Full scre
Open	163.64	Beta (5Y Monthly)	0.71									180.00
Bid	163.00 x 800	PE Ratio (TTM)	29.66									163.43
Ask	163.43 x 800	EPS (TTM)	5.51		14.		4		N			143.33
Day's Range	162.66 - 164.74	Earnings Date	Apr 20, 2021									143.33
52 Week Range	133.65 - 173.65	Forward Dividend & Yield	4.04 (2.48%)		٠.				٠.		l	125.00
/olume	7,010,367	Ex-Dividend Date	Feb 22, 2021	Apr 6	5, 20			Oct	5, 20			
Avg. Volume	8,236,622	1y Target Est	185.44						,	ices are r	ot sourced fr	om all marke
Fair Value 🕐 🚺		Related Research (	② <b>①</b>	Char	t Events	· ② 🖸						
XX.XX	Overvalued	🕒 Analyst Report: J	ohnson & John	Bear	<mark>ish</mark> pattei	rn detected	d		Perfo	rmance	Outlook	
25% Est. Return		🕒 The Argus Innova	ation Model Por	9900	Momei	ntum			Sho Terr	rt 🕕	Mid Term	Long Term
View details		View more		⊕ Vi	ew all ch	art patte	rns			- 6W	6W - 9M	9M+

#### Pfizer-BioNTech Received Authorizations from...

- Argentina
- Australia
- Bahrain
- Brazil
- Canada
- Chile
- Costa Rica
- Ecuador

- The European Union
- Hong Kong
- Iraq
- Israel
- Jordan
- Kuwait
- Malaysia
- Mexico



Sources: https://riotimesonline.com/brazil-news/mercosur/argentine-extends-emergency-approval-to-the-pfizer-vaccine/, https://www.tga.gov.au/media-release/tga-provisionally-approves-pfizer-covid-19-vaccine, https://www.tga-gov.au/media-release/tga-provisionally-approves-pfizer-covid-19-vaccine, https://www.tga-gov.au/media-release/tga-provisionally-approves-pfizer-covid-19-vaccine, https://www.tga-gov.au/media-release/tga-provisionally-approves-pfizer-covid-19-vaccine, https://www.tga-gov.au/media-release/tga-provisionally-approves-pfizer-covid-19-vaccine, https://www.tga-gov.au/media-release/tga-provisionally-approves-pfizer-covid-19-vaccine, https://www.tga-gov.au/media-release/tga-provisionally-approves-pfizer-covid-19-vaccine, https://www.tga-gov.au/media-release/tga-provisionally-approves-pfizer-vaccine, https://www.tga-gov.au/media-release/tga-provisionally-approves-pfizer-covid-19-vaccine, https://www.tga-gov.au/media-release/tga-provisionally-approves-pfizer-vaccine, https://www.tga-gov.au/media-release/tga-provisionally-approves-pfizer-covid-19-vaccine, https://www.tga-gov.au/media-release/tga-provisionally-approves-pfizer-covid-

#### Pfizer-BioNTech Received Authorizations from...

- Oman
- Panama
- the Philippines
- Qatar
- Saint Vincent and the Grenadines
- Saudi Arabia
- Singapore

- South African
- South Korea
- Switzerland
- The United Arab Emirates
- The United Kingdom
- The United States
- WHO



Sources: https://www.bloomberg.com/news/articles/2020-12-15/oman-approves-pfizer-biontech-vaccine-for-covid-19, https://www.business-standard.com/article/current-affairs/panama-govt-approves-emergency-use-of-pfizer-biontech-coronavirus-vaccine-120121600370\_1.html, https://www.bloomberg.com/news/articles/2021-01-14/philippines-fda-approves-pfizer-vaccine-for-emergency-use, https://www.reuters.com/article/healthcoronavirus-vaccine-qatar/qatar-approves-pfizer-and-biontech-covid-19-vaccine-emergency-use-qna-news-agency-idUSL8N2J00OD, https://www.gov.vc/images/pdf documents/SRO-Public Health Emergency Authorisation of Covid-19 Vaccine.pdf, https://www.fdanews.com/articles/200476-saudi-arabia-approves-pfizerbiontech-covid-19-vaccine, https://www.fdanews.com/articles/200476-saudi-arabia-approves-pfizerbiontech-covid-19-vaccine, https://www.fdanews.com/articles/2001-03-16/south-africa-approves-pfizer-biontech-vaccine-for-local-use, https://www.reuters.com/article/us-health-coronavirus-southkorea/south-korea-approves-pfizer-covid-19-vaccine-drug-safety-ministry-idUSKBN2AX0DC, https://www.bloomberg.com/news/articles/2020-12-19/switzerland-grants-authorization-for-pfizer-biontech-vaccine, https://www.bloomberg.com/news/articles/2020-12-22/dubai-to-offer-free-pfizer-biontech-virus-shots-from-Wednesday, https://www.nbcnews.com/news/world/u-k-becomes-first-country-approve-pfizer-biontech-covid-19-n1249651, https://www.fda.gov/news-events/press-announcements/fda-takes-key-action-fight-against-covid-19-issuing-emergency-use-validation-for-a-covid-19-vaccine-and-emphasizes-need-for-equitable-global-access. Accessed Apr. 2, 2021

#### Moderna Received Authorizations from...

- Canada
- Saint Vincent and the Grenadines
- The United States



- The European Union
- Israel
- Qatar
- Switzerland
- Singapore
- The United Kingdom

Moderna will work with regulators to pursue necessary approvals prior to distribution in the Philippines, Taiwan, Colombia, South Korea. Also, Takeda Pharmaceutical Co., Ltd (NYSE: TAK) submitted a New Drug Application to the Government of Japan's Ministry of Health, Labour and Welfare (MHLW) to import and distribute Moderna's vaccine candidate against COVID-19 (mRNA-1273 or TAK-919) in Japan.

Sources: <a href="https://investors.modernatx.com/news-releases/news-rel

#### Johnson & Johnson's Janssen Received Authorizations from...



- Bahrain
- Canada
- Colombia
- The European Union
- Iceland
- Liechtenstein
- Norway

- Saint Vincent and the Grenadines
- South Africa
- The United States
- WHO

Sources: <a href="https://abcnews.go.com/International/wireStory/bahrain-1st-nation-grant-jj-shot-emergency-76112143">https://abcnews.go.com/International/wireStory/bahrain-1st-nation-grant-jj-shot-emergency-76112143</a>, <a href="https://www.cbc.ca/news/politics/johnson-johnso

## How to Calculate Vaccine Efficacy?

VE = (ARU - ARV)/ARU\*100%

VE = Vaccine efficacy

ARU = Attack rate of unvaccinated people

ARV = Attack rate of vaccinated people



#### **COVID-19 Vaccines Overview**

Types of Vaccines	Vaccine Name	Vaccine Efficacy
mRNA Vaccines	Pfizer-BioNTech	95%
	Moderna	94.1%
Viral Vector Vaccines	Johnson & Johnson's Janssen	66.3%
	AstraZeneca/Oxford	
	Russian Sputnik-V	
	CanSinoBIO	
Inactivated Vaccines	Wuhan Institute of Biological Products	
	Beijing Institute of Biological Products	
	Sinovac Biotech	

#### Israel MoH Vaccination Program and Analysis

In January, **Pfizer and the Israel MoH** entered into a collaboration agreement to monitor the real-world impact of the Pfizer-BioNTech COVID-19 Vaccine.

Findings from the analysis were derived from de-identified aggregate Israel MoH surveillance data collected between January 17 and March 6, 2021, when the Pfizer-BioNTech COVID-19 Vaccine was the only vaccine available in the country and when the more transmissible B.1.1.7 variant of SARS-CoV-2 (formerly referred to as the U.K. variant) was the dominant strain. Vaccine effectiveness was at least 97% against symptomatic COVID-19 cases, hospitalizations, severe and critical hospitalizations, and deaths. Furthermore, the analysis found a vaccine effectiveness of 94% against asymptomatic SARS-CoV-2 infections. For all outcomes, vaccine effectiveness was measured from two weeks after the second dose.

#### Things to know before vaccination

	Pfizer-BioNTech	Moderna	Johnson & Johnson's Janssen
Recommened Group	16 years and older	18 years and older	18 years and older
Fully Vaccinated Time	Two weeks after the second shot	Two weeks after the second shot	Two weeks after the shot
Number of shots	2 shots, 21 days apart	2 shots, one month (28 days) apart	1 shot

Sources: Centers for Disease Control and Prevention. "Information about the Pfizer-BioNTech COVID-19 Vaccine", <a href="https://www.cdc.gov/coronavirus/2019-ncov/vaccines/different-vaccines/Pfizer-BioNTech.html">https://www.cdc.gov/coronavirus/2019-ncov/vaccines/different-vaccines/Moderna.html</a>; "Information About Johnson & Johnson's Janssen COVID-19 Vaccine", <a href="https://www.cdc.gov/coronavirus/2019-ncov/vaccines/different-vaccines/janssen.html">https://www.cdc.gov/coronavirus/2019-ncov/vaccines/different-vaccines/janssen.html</a>; "Possible Side Effects After Getting a COVID-19 Vaccine", <a href="https://www.cdc.gov/coronavirus/2019-ncov/vaccines/expect/after.html#:~:text=It%20takes%20time%20for%20your,COVID%2D19%20vaccine">https://www.cdc.gov/coronavirus/2019-ncov/vaccines/expect/after.html#:~:text=It%20takes%20time%20for%20your,COVID%2D19%20vaccine</a>. Accessed Apr. 1, 2021

	P-B D1	P-B D2	M D1	M D2	J
	N=2291	N=2098	N=11406	N=10985	N=2036
Pain	83.1%	77.8%	86.9%	89.9%	58.6%
Pain <sup>b</sup>	1%	1.2%	3.2%	4.6%	0.4%

P-B=Pfizer-BioNTech (Participants 18-55 Years of Age) M=Moderna (Participants 18-64 Years) J=Johnson & Johnson's Janssen (Individuals 18 to 59 Years of Age) D1=Dose 1 D2=Dose 2

Pain<sup>b</sup>: P-B: Prevents daily activity. M: Defined as any use of prescription pain reliever; prevents daily activity. J: Defined as incapacitating symptoms; inability to do work, school, or usual activities; use of narcotic pain reliever.

Sources: Food and Drug Administration. <a href="https://www.fda.gov/media/144637/download">https://www.fda.gov/media/144637/download</a>; <a href="https://www.fda.gov/media/146304/download">https://www.fda.gov/media/146304/download</a>; <a href="https://www.fda.gov/media/146304/download</a>; <a href="https://www.fda.gov/media/146304/download">https://www.fda.gov/media/146304/download</a>; <a href="https://www.fda.gov/media/146304/download">https://www.fda.gov/media/146304/download</a>; <a href="https://www.fda.gov/media/146304/download">https://www.fda.gov/media/146304/download</a>; <a href="https://www.fda.gov/media/146304/download">https://www.fda.gov/media/146304/download</a>; <a href="https://www.fda.gov/media/146304/download</a>; <a href="https

	P-B D1	P-B D2	M D1	M D2	J
	N=2291	N=2098	N=11406	N=10985	N=2036
Erythema / Redness <sup>a</sup>	4.5%	5.9%	3.0%	8.9%	9%
Erythema /Redness <sup>b</sup>	0.3%	0.5%	0.3%	1.9%	0.3%
Swelling <sup>a</sup>	5.8%	6.3%	6.7%	12.6%	7%
Swellingb	0.2%	0.3%	0.5%	1.7%	0.2%

P-B=Pfizer-BioNTech (Participants 18-55 Years of Age) M=Moderna (Participants 18-64 Years) J=Johnson & Johnson's Janssen (Individuals 18 to 59 Years of Age) D1=Dose 1 D2=Dose 2

Erythema/ Redness<sup>a</sup> & Swelling<sup>a</sup>: P-B: Defined as ≥2cm M: Defined as ≥25mm J: Defined as ≥25mm

Erythema /Redness<sup>b</sup> & Swelling<sup>b</sup>: Defined as >100 mm

Sources: Food and Drug Administration. <a href="https://www.fda.gov/media/144637/download">https://www.fda.gov/media/144637/download</a>; <a href="https://www.fda.gov/media/146304/download">https://www.fda.gov/media/146304/download</a>; <a href="https://www.fda.gov/media/146304/download">https://www.fda.gov/media/146304/download</a>; <a href="https://www.fda.gov/media/146304/download">https://www.fda.gov/media/146304/download</a>; <a href="https://www.fda.gov/media/146304/download">https://www.fda.gov/media/146304/download</a>; <a href="https://www.fda.gov/media/146304/download">https://www.fda.gov/media/146304/download</a>. Accessed Mar. 31, 2021

	P-B D1	P-B D2	M D1	M D2	J
	N=2291	N=2098	N=11406	N=10985	N=2036
Headache	41.9%	51.7%	35.3%	62.8%	44.4%
Headache <sup>b</sup>	1.0%	3.2%	1.9%	5.0%	0.9%
Fever	3.7%	15.8%	0.9%	17.4%	12.8%
Fever <sup>b</sup>	0.3%	1.2%	<0.1%	1.7%	0.3%

P-B=Pfizer-BioNTech (Participants 18-55 Years of Age) M=Moderna (Participants 18-64 Years) J=Johnson & Johnson's Janssen (Individuals 18 to 59 Years of Age) D1=Dose 1 D2=Dose 2

Headache<sup>b</sup>: P-B: Prevents daily activity. M: Defined as significant; any use of prescription pain reliever or prevents daily activity. J: Defined as incapacitating symptoms; requires bed rest and/or results in loss of work, school, or cancellation of social activities; use of narcotic pain reliever.

Fever<sup>b</sup>: P-B: Defined as >38.9°C to 40.0°C M: Defined as ≥39.0–≤40.0°C/≥102.1–≤104.0°F J: Defined as 39.0°C - 40.0°C

Sources: Food and Drug Administration. <a href="https://www.fda.gov/media/144637/download">https://www.fda.gov/media/144637/download</a>; <a href="https://www.fda.gov/media/146304/download">https://www.fda.gov/media/146304/download</a>; <a href="https://www.fda.gov/media/146304/download</a>; <a href="https://www.fda.gov/media/146304/download">https://www.fda.gov/media/146304/download</a>; <a href="https://www.fda.gov/media/146304/download">https://www.fda.gov/media/146304/download</a>; <a href="https://www.fda.gov/media/146304/download">https://www.fda.gov/media/146304/download</a>; <a href="https://www.fda.gov/media/146304/download">https://www.fda.gov/media/146304/download</a>; <a href="https://www.fda.gov/media/146304/download</a>; <a href="https



	P-B D1	P-B D2	M D1	M D2	J
	N=2291	N=2098	N=11406	N=10985	N=2036
Fatigue <sup>a</sup>	47.4%	59.4%	38.4%	67.6%	43.8%
Fatigue <sup>b</sup>	1.4%	4.6%	1.1%	10.7%	1.2%
Myalgia <sup>a</sup>	21.3%	37.3%	23.7%	61.6%	39.1%
Myalgia <sup>b</sup>	0.6%	2.2%	0.6%	10.1%	1.4%

P-B=Pfizer-BioNTech (Participants 18-55 Years of Age) M=Moderna (Participants 18-64 Years) J=Johnson & Johnson's Janssen (Individuals 18 to 59 Years of Age) D1=Dose 1 D2=Dose 2 Myalgia: Muscle Pain

Fatigue<sup>b</sup> & Myalgia<sup>b</sup>: P-B: Prevents daily activity. M: Defined as significant; prevents daily activity. J: Defined as incapacitating symptoms; requires bed rest and/or results in loss of work, school, or cancellation of social activities; use of narcotic pain reliever.

Sources: Food and Drug Administration. <a href="https://www.fda.gov/media/144637/download">https://www.fda.gov/media/144637/download</a>; <a href="https://www.fda.gov/media/146304/download">https://www.fda.gov/media/146304/download</a>; <a href="https://www.fda.gov/media/146304/download">https://www.fda.gov/media/146304/download</a>; <a href="https://www.fda.gov/media/146304/download">https://www.fda.gov/media/146304/download</a>; <a href="https://www.fda.gov/media/146304/download">https://www.fda.gov/media/146304/download</a>; <a href="https://www.fda.gov/media/146304/download">https://www.fda.gov/media/146304/download</a>. Accessed Mar. 31, 2021



	P-B D1	P-B D2	M D1	M D2	J
	N=2291	N=2098	N=11406	N=10985	N=2036
Nausea/ Vomiting <sup>a</sup>	1.2%	1.9%	9.4%	21.4%	15.5%
Nausea/ Vomiting <sup>b</sup>	0	0.2%	<0.1%	<0.1%	0.1%

P-B=Pfizer-BioNTech (Participants 18-55 Years of Age) M=Moderna (Participants 18-64 Years) J=Johnson & Johnson's Janssen (Individuals 18 to 59 Years of Age) D1=Dose 1 D2=Dose 2

Nausea/Vomiting<sup>b</sup>: P-B: Vomiting: Requires intravenous hydration. M: Nausea/Vomiting: Defined as prevents daily activity, requires outpatient intravenous hydration. J: Nausea: Defined as incapacitating symptoms; requires bed rest and/or results in loss of work, school, or cancellation of social activities; use of narcotic pain reliever.

Sources: Food and Drug Administration. <a href="https://www.fda.gov/media/144637/download">https://www.fda.gov/media/144637/download</a>; <a href="https://www.fda.gov/media/146304/download">https://www.fda.gov/media/146304/download</a>. Accessed Mar. 31, 2021

	P-B D1	P-B D2	M D1	M D2	J
	N=2291	N=2098	N=11406	N=10985	N=2036
Use of antipyretic or pain medication	27.8%	45.0%	23.3%	57.3%	26.4%

P-B=Pfizer-BioNTech (Participants 18-55 Years of Age) M=Moderna (Participants 18-64 Years) J=Johnson & Johnson's Janssen (Individuals 18 to 59 Years of Age) D1=Dose 1 D2=Dose 2

Sources: Food and Drug Administration. <a href="https://www.fda.gov/media/144637/download">https://www.fda.gov/media/144637/download</a>; <a href="https://www.fda.gov/media/146304/download">https://www.fda.gov/media/146304/download</a>; <a href="https://www.fda.gov/media/146304/download</a>; <a href="https://www.fda.gov/media/146304/download">https://www.fda.gov/media/146304/download</a>; <a href="https://www.fda.gov/media/146304/download">https://www.fda.gov/media/146304/download</a>; <a href="https://www.fda.gov/media/146304/download">https://www.fda.gov/media/146304/download</a>; <a href="https://www.fda.gov/media/146304/download">https://www.fda.gov/media/146304/download</a>; <a href="https://www.fda.gov/media/146304/download</a>; <a href="https

# Related Companies

#### Catalent, Inc. (NYSE: CTLT)

# **Catalent**®

Catalent is the leading global provider of advanced delivery technologies, development, and manufacturing solutions for drugs, biologics, cell and gene therapies, and consumer health products. With over 85 years serving the industry, Catalent has proven expertise in bringing more customer products to market faster, enhancing product performance and ensuring reliable global clinical and commercial product supply.

A collaboration with the Janssen Pharmaceutical Companies of Johnson & Johnson, whereby Catalent's Biologics business unit will accelerate availability of manufacturing capacity and prepare for large-scale commercial manufacturing at its facility in Bloomington, Indiana of Johnson & Johnson's lead vaccine candidate for COVID-19.

A collaboration for large-scale, commercial fill-finish manufacturing of Moderna's mRNA-based COVID-19 vaccine candidate (mRNA-1273) at Catalent's biologics facility in Bloomington, Indiana.



#### Catalent, Inc. (NYSE: CTLT)

# **Catalent**<sub>®</sub>

**105.75** -0.79 (-0.74%) **105.75** +0.08 (0.08%) After hours: 4:03PM EDT

Summary	Company Outlook	Chart Con	versations Stat	istics I	listorica	al Data	a Prof	ile	Financials	Analysis	Options
Previous Close	106.54	Market Cap	18.002B	1D 5	D 1M	6M	YTD :	<b>1Y</b> 5	Y Max		<b>7</b> Full screer
Open	107.14	Beta (5Y Monthly)	1.44								140.00
Bid	105.61 x 800	PE Ratio (TTM)	58.59								105.75
Ask	105.60 x 800	EPS (TTM)	1.80								66.67
Day's Range	105.47 - 107.61	Earnings Date	May 03, 2021 - May 07, 2021								66.67
52 Week Range	50.55 - 127.68	Forward Dividend & Yield	N/A (N/A)				1				30.00
/olume	428,122	Ex-Dividend Date	N/A	Apr 6, 2				Oct 5,			
Avg. Volume	1,098,013	1y Target Est	133.90	•				Tra	de prices are	not sourced f	om all markets
Fair Value 🕜 <equation-block></equation-block>		Related Research	? ♂	Chart E	vents ?	<b>.</b>					
XX.XX	Overvalued	🕒 The Argus Innov	ation Model Por	Bearish	pattern c	letected	d		Performance	Outlook	
27% Est. Return		Analyst Report:	Catalent Inc.	jjjjg T	riple Mo	ving Av	erage Cros	ssover	Short 1	Mid Term	Long Term
View details					all chart	patte	rns		Term 2W - 6W	6W - 9M	9M+

#### Croda International Plc (OTC: COIHF; LSE: CRDA)

# **CRODA**

We (Croda International Plc) create, make and sell speciality chemicals that deliver real benefits to a range of diverse products including health and beauty, engine lubricants, plastics and many more.

Croda International Plc, the speciality chemical company that uses smart science to create high performance ingredients and technologies that improve lives, announces that it has recently entered into an agreement with Pfizer Inc. to supply novel excipients used in the manufacture of a COVID-19 vaccine candidate. The contract with Pfizer runs for five years and awards Croda an initial supply contract for four component excipients used in the production of the vaccine candidate for the first three years of the contract. Demand remains subject to relevant approvals.

## Croda International Plc (OTC: COIHF; LSE: CRDA)

# **CRODA**

**87.32** 0.00 (0.00%)

At close: March 30 1:16PM EDT

Summary	Company Outlook (	Chart Co	nversations Stati	stics	His	torica	l Data	Pro	ofile	Fi	nancials	Analysis	Options
Previous Close	87.32	Market Cap	12.343B	1D	5D	1M	6M	YTD	<b>1</b> Y	5Y	Max		₹ Full screen
Open	87.32	Beta (5Y Monthly)	0.49										100.00
Bid	0.00 x 0	PE Ratio (TTM)	40.96										81.67
Ask	0.00 x 0	EPS (TTM)	2.13										63.33
Day's Range	87.32 - 87.32	Earnings Date	N/A										63.33
52 Week Range	50.59 - 92.90	Forward Dividend & Yield	1.23 (1.41%)	ı									45.00
Volume	453	Ex-Dividend Date	e May 06, 2021	Apr 6	5, 20		<b>I</b>	•	00	t 5, 2	<b>. []</b> 0	I	L
Avg. Volume	188	1y Target Est	N/A						1	rade	prices are r	not sourced f	rom all markets
Fair Value 🕐 <equation-block></equation-block>		Related Research	<b>⊘</b>	Cha	rt Eve	nts 🕐	0						
XX.XX	N/A	🗷 Analyst Report	: Lockheed Marti	Neut	t <mark>ral</mark> pa	ttern d	etectec	1		Per	formance	Outlook	
		A CNSWE: Initiati	ng coverage on C	ŵ Vi	ew all	chart	patter	ns			hort	Mid	Long
View details		■ View more									erm W - 6W	Term 6W - 9M	Term 9M+

#### Lonza Group AG (OTC: LZAGY; SIX: LONN; SGX: O6Z)

### Lonza

Lonza is a leading global provider of integrated healthcare solutions. We focus on enabling treatments that prevent illness, support healthier lifestyles and create a healthy environment. We optimize scientific innovation and manufacturing technology to enable our customers to serve their patients and consumers.

A 10-year strategic collaboration agreement to enable larger scale manufacture of Moderna's mRNA vaccine (mRNA-1273) against the novel coronavirus (SARS-CoV-2) and additional Moderna products in the future.

## Lonza Group AG (OTC: LZAGY; SIX: LONN; SGX: O6Z)

Lonza

**58.39** +1.41 (+2.47%)

At close: 3:59PM EDT

Summary	Company Outlook	Chart Cor	iversations Stati	stics	Histo	rical Da	ata Pi	rofile	Financial	s Analy	sis Options
Previous Close	56.98	Market Cap	43.22B	1D	5D 1	LM 61	M YTD	<b>1Y</b>	5Y Max	ual .	<b>⊮</b> <sup>™</sup> Full screen
Open	56.99	Beta (5Y Monthly)	0.43							~	75.00
Bid	0.00 x 0	PE Ratio (TTM)	47.15								61.67 58.39
Ask	0.00 x 0	EPS (TTM)	1.24								48.33
Day's Range	56.93 - 58.39	Earnings Date	N/A								46.33
52 Week Range	40.02 - 69.07	Forward Dividend & Yield	0.14 (0.25%)				ı	,			35.00
Volume	105,469	Ex-Dividend Date	May 01, 2020	Apr 6	, 20	I	ll		ct 12, 20		l .
Avg. Volume	86,191	1y Target Est	N/A					٦	Γrade prices ar	e not sourced	d from all markets
Fair Value 🕐 <equation-block></equation-block>	)	Related Research	<b>?</b> ₫	Char	t Event	s ② <equation-block></equation-block>					
XX.XX	N/A	🖹 The Argus Innov	ation Model Por	Neut	<mark>ral</mark> patte	ern detec	ted		Performand	e Outlook	
		🖟 Analyst Report:	Catalent Inc.	û Vi	ew all ch	hart pat	terns		Short Term	Mid Term	Long Term
View details		View more							2W - 6W	6W - 9M	9M+

#### Roche Holding AG (SIX: ROG; OTCQX: RHHBY)



Roche is a global pioneer in pharmaceuticals and diagnostics focused on advancing science to improve people's lives. The combined strengths of pharmaceuticals and diagnostics under one roof have made Roche the leader in personalised healthcare – a strategy that aims to fit the right treatment to each patient in the best way possible.

Roche announced a partnership with Moderna Inc. to utilise the Elecsys® Anti-SARS-CoV-2 S antibody test in Moderna's mRNA-1273 vaccine research trials. This will facilitate the quantitative measurement of SARS-CoV-2 antibodies and help to establish a correlation between vaccine-induced protection and levels of anti-receptor binding domain (RBD) antibodies.

This partnership with Moderna, started by using the Elecsys Anti-SARS-CoV-2 test for qualitative determination of anti-N SARS-CoV-2 antibodies. This has been part of Moderna's vaccine trials for baselining and assessing natural infection in trial participants.

### Roche Holding AG (SIX: ROG; OTCQX: RHHBY)



**41.45** +0.68 (+1.67%)

Company Outlook

At close: 4:00PM EDT

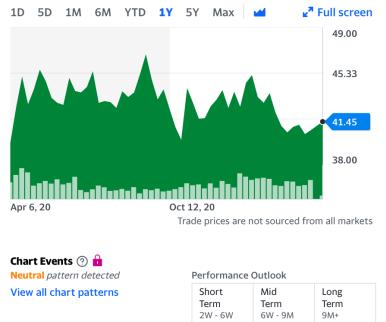
Previous Close	40.77	Market Cap	283.453B	1D 5D 1M 6
Open	41.17	Beta (5Y Monthly)	0.26	
Bid	N/A x N/A	PE Ratio (TTM)	18.85	
Ask	N/A x N/A	EPS (TTM)	2.20	
Day's Range	40.92 - 41.56	Earnings Date	N/A	
52 Week Range	39.16 - 47.15	Forward Dividend & Yield	1.22 (2.99%)	di
Volume	1,049,090	Ex-Dividend Date	Mar 18, 2021	Apr 6, 20
Avg. Volume	2,072,601	1y Target Est	48.51	
Fair Value ② 🔒		Related Research (	₽ 🔒	Chart Events ② 🔒
xx.xx	N/A	🖹 Analyst Report: F	Roche Holding AG	Neutral pattern detec
		占 Analyst Report: F	Roche Holding AG	View all chart patte
View details		View more		

Chart

Conversations

Statistics

**Historical Data** 



Profile

**Financials** 

**Analysis** 

**Options** 

#### Sanofi (Euronext: SAN; NasdaqGS: SNY)



Sanofi is dedicated to supporting people through their health challenges. We are a global biopharmaceutical company focused on human health. We prevent illness with vaccines, provide innovative treatments to fight pain and ease suffering. We stand by the few who suffer from rare diseases and the millions with long-term chronic conditions.

Sanofi will provide BioNTech access to its established infrastructure and expertise to produce over 125 million doses of COVID-19 vaccine in Europe. Initial supplies will originate from Sanofi's production facilities in Frankfurt from summer of 2021.

Once authorized, Sanofi will provide Johnson & Johnson access to the established infrastructure and expertise of its vaccine manufacturing plant in Marcy l'Etoile, France, to formulate and fill vials of Janssen's COVID-19 vaccine candidate in 2021, at a rate of approximately 12 million doses per month.

#### Sanofi (Euronext: SAN; NasdaqGS: SNY)



**50.18** +0.82 (+1.66%) **50.26** +0.08 (0.16%)

At close: 4:00PM EDT After hours: 4:53PM EDT

Company Outlook 🗗

Previous Close	49.36	Market Cap	125.365B	1D 5	D 1M	6M	YTD	<b>1Y</b>	5Y M	ax	<b>44</b>	₹ Ful
Open	49.58	Beta (5Y Monthly)	0.39									5
Bid	50.12 x 800	PE Ratio (TTM)	8.73			M						5
Ask	50.15 x 800	EPS (TTM)	5.75									40
Day's Range	49.40 - 50.22	Earnings Date	N/A					,				40
52 Week Range	42.80 - 55.00	Forward Dividend & Yield	1.91 (3.86%)									40
Volume	792,075	Ex-Dividend Date	May 03, 2021	Apr 6, 2	<b>                                      </b>	ı.Hı		Oct !	<b>11 1 1 1</b> 5, 20			
Avg. Volume	2,669,313	1y Target Est	64.67	,				Т	rade pric	es are n	not sourced f	om all r
Fair Value 🕐 🖸		Related Research	② <b>①</b>	Chart E	vents ②	0						
XX.XX	Overvalued	🕒 Analyst Report: S	Sanofi	Bearish	pattern d	etected			Perfor	mance	Outlook	
-14% Est. Return		Analyst Report: S	Sanofi SA	jijijo P	rice Cros	ses Mov	ing Ave	rage	Short Term	•	Mid Term	Long
View details					all chart	natter	nc		2W -		6W - 9M	9M+

Chart Conversations Statistics Historical Data

Profile

Financials

**Options** 

### Takeda Pharmaceutical Company Limited (TSE: 4502; NYSE: TAK)



Takeda focuses its R&D efforts on four core therapeutic areas: Oncology, Rare Genetic and Hematology, Neuroscience and Gastroenterology, with targeted investments in Plasma-Derived Therapies and Vaccines. We are focusing on targeted patient populations in areas of high unmet need, where there is potential for greater therapeutic benefit.

Takeda previously announced its commitment to providing rapid and sustained access to COVID-19 vaccines in Japan through partnerships with Novavax and Moderna. Takeda will receive a manufacturing technology transfer from Novavax and will be responsible for the development and commercialization based on manufacturing capacity of over 250 million doses. The company will also import and distribute 50 million doses of Moderna's mRNA COVID-19 vaccine as part of a joint partnership with Moderna and the Government of Japan's Ministry of Health Labour and Welfare (MHLW).



### Takeda Pharmaceutical Company Limited (TSE: 4502; NYSE: TAK)



**18.20** -0.44 (-2.36%) **18.30** +0.10 (0.55%)

At close: 4:00PM EDT

Summary

Company Outlook

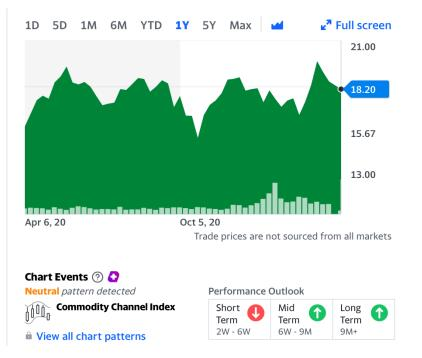
After hours: 4:55PM EDT

Statistics

**Historical Data** 

**Chart Conversations** 

Previous Close	18.64	Market Cap	56.763B			
Open	18.24	Beta (5Y Monthly)	1.17			
Bid	18.11 x 2900	PE Ratio (TTM)	34.83			
Ask	18.23 x 2200	EPS (TTM)	0.52			
Day's Range	18.11 - 18.28	Earnings Date	N/A			
52 Week Range	15.21 - 20.00	Forward Dividend & Yield	0.85 (4.56%)			
Volume	2,337,017	Ex-Dividend Date	Sep 29, 2020			
Avg. Volume	4,021,544	1y Target Est	22.90			
Fair Value 🕐 🖸		Related Research	<b>0</b>			
XX.XX	Undervalued	🖹 Analyst Report: R	oche Holding AG			
59% Est. Return		Analyst Report: Roche Holding A				
View details		■ View more	3			



Profile

Financials

Analysis

**Options** 

#### Disclaimer

This report is only for informational purposes and does not purport to make any forecasts or predictions and nothing in this report should be construed as doing so. It is merely intended to help investors better understand the company in a research report format.

Dragon Gate Investment Partners prepared the information in this report. Dragon Gate Investment Partners has no obligation to inform you when information in this report changes.

This report is for information purposes only. Under no circumstances is it to be used or considered as a solicitation to buy or sell any securities. While the information contained herein has been obtained from sources we believe to be reliable, Dragon Gate Investment Partners does not represent that it is accurate or complete, and accordingly, should not be relied upon as such. Risk factors and actual results may differ significantly from the information contained herein. This report or any portion hereof may not be reprinted, sold, or redistributed without the written consent of Dragon Gate Investment Partners.

This report is prepared for Institutional Consideration Only. Estimates of future performance are based on assumptions that may not be realized. Past performance is not necessarily a guide to future performance.

Copyright © Dragon Gate Investment Partners 2021

# Thank you!



Address: 800 3rd Ave 11th floor, New York, NY 10022

Tel: +1(646) 801-2803

Email: info@dgipl.com

Website: www.dgipl.com